

# Product Data Sheet GWS4120FH857

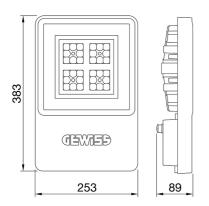
SMART [4]



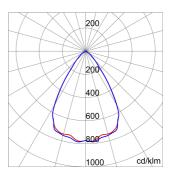
Smart [4] ATEX is the series of LED indoor lighting appliances ideal for use in areas where flammable gases, vapours and dust are present. Two different sizes available: 1M, 2M. The body is made of "Halogen-free" nylon loaded with grey glass fibre (RAL7035) with venting and anti-condensation device, aluminium alloy heat dissipation device EN AB 44300. It is equipped with a dual optical system that includes a metallic reflector with ARRAY optics and a metallic reflector with UV stabilized PMMA lenses, with high efficiency, which allow a wide variety of 60°, 90° and asymmetric light distributions. The electrical connection is via a 3x1.5 mm <sup>2</sup> H07RN-F cable with anti-condensation device exiting the product via a PG13.5 ATEX certified metal cable gland. The industrial reflector is certified ATEX II 3 G Ex nR IIC T6 Gc - II 3 D Ex tc IIIC T65°C Dc. Suspension, wall and projection appliances can be installed. It is available with three types of Colour Temperature (4000K / 5700K), Color Rendering Index CRI>80 and ON/OFF power supply.

GENERAL INFORMATION	-	OPTIC AND ILLU	MINATING FEATURES	-
Context	Logistics and industrial manufacturing lighting	Optic		60°
Luminaire	LED Industrial Reflector	Unified Glare Rati	ng	UGR ≤ 25
Application	Internal	Lumen output (Im)		9900
Unique digital code (Datamatı	rix) Datamatrix	Efficacy (lm/W)		155
Colour	Grey RAL 7035	Colour temperatur	е	5700 K
Type of light source	LED	Colour Rendering Index		CRI>80
System power	64 W	Standard Deviation Colour Matching SD0		SDCM = 3
LED Lifetime	L90B10(Tq25°C)>150.000h; L90B10 (Tq40°C)=140.000h	Photobiological Risk Class RGC		
Weight (kg)	3.5	Standard	EN 60079-0 ; EN 60079-15 ;	EN 60079-31 ; EN 60598-1 ; EN 60598-2-1
Warranty	5 years	ELETRICAL AND LIGHTING FEATURES -		
Stocking temperature	-40 +70 °C	Supply voltage		220 - 240 V
Operating temperature	+5°C ÷ +40 °C	Rated frequency (Hz)		50/60 Hz
MATERIALS	-	Driver		Included
Body	PA6 "Halogen Free" loaded fibreglass	Driver failure rate	F10=10	00.000h Tq25°C/50.000h Tq40°C
Shield type	Tempered glass Thickness 4mm	Overvoltage protection		DM 6 kV / CM 10 kV
Optic	Metallic PC reflector and PMMA lenses	Control System ON / OFF		
Gasket	anti-aging silicone	INSTALLATION AND MAINTENANCE -		
Locking Hook	-	Mounting and installation Ceiling - Wallmounting - Suspension		
External screw	Stainless steel	Tilt		With bracket accessory
Colour	Grey RAL 7035	Wiring	Single wiring with anti-breath	ing cable exiting metallic PG (NO Connector)
STANDARDS AND APPROVALS -		Fixing		<u>-</u>
Classification	ATEX: II 3 G Ex nR IIC T6 Gc - II 3 D Ex tc IIIC T65°C Dc	Light souce replace	eability	By professional
Device with reduced surface temperature Yes		Controlgear replace	eability	By professional
DIN 18032-3 certification	Available (under certain installation conditions)	Driver Box	•	Built-in
IPEA	-	Maximum surface	exposed to the wind	0,097 m²
Insulation class				-
IP degree	IP66			-
Mechanical resistance	IK08			-
Glow Wire Test	850 °C			-

### **DIMENSIONAL**



## PHOTOMETRIC DISTRIBUTION



### **TECHNICAL SYMBOLOGY**











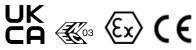


IP IP66 IK08

**GWT** 850 °C



STANDARDS/APPROVALS









# **Product Data Sheet** GWS4120FH857 SMART [4]