

Product Data Sheet

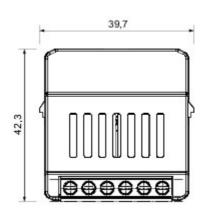
GWA1531

Connected SMART HOME

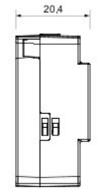


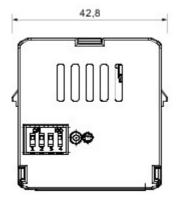
Wirelessly connected device with Zigbee protocol from the ChoruSmart system. It can be used with Home Gateway for "CONNECTED SMART HOME" solutions and with Smart Gateway for "HOME AND BUILDING PRO" solutions. Ideal for residential and small commercial offices, new builds and renovations. Zigbee technology is a secure and reliable technology in which data is encrypted and every node within the network ensures reachability across all devices (mesh network). This device can also be used without Home Gateway and Smart Gateway (manual configuration with dip-switch or via IoT Configurator), in which case supervision via the app is not possible.

Categorie	Roller shutters actuator	Communicatieprotocol	Zigbee (IEEE 802.15.4)
Voedings-	230 V AC - 50 Hz	Max. stroom	6A-230 V AC (conform 60669-2-1)
spanning		meegeleverd	
Output power	8 dBm	Max. vermogen-	2,3 W
		verspreiding (W)	
Max power motor	500 W	Standaard	2014/53/EU
IP-	IP20	Bedrijfs-	-5 ÷ +45 °C
graad		temperatuur	
Opslagtemperatuur	-25 ÷ +70 °C	Relative humidity (non-condensative)	Max 93%
Afmetingen	42x40x20	Electrocod	051A
LxHxD (mm)			



DIMENSIONAL





TECHNICAL SYMBOLOGY



IP20

STANDARDS/APPROVALS







GEWISS S.p.A. Via A. Volta, 1 24069 Cenate Sotto - Bergamo - Italy tel. +39 035 94 61 11 fax +39 035 94 69 09 www.gewiss.com sat@gewiss.com Last update 18/07/2024

Data, measures, designs and pictures are shown only as informative purposes, and could be changed without previous notice