

## **Product Data Sheet**

## GW70442P

70 RT HP serie

## Draaischeidingsschakelaars



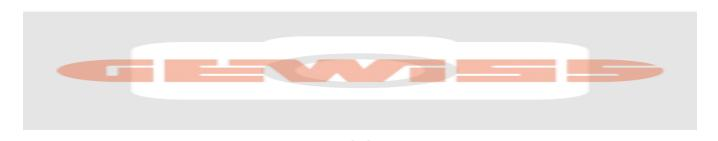
70 RT HP is a complete offer of rotary isolator switches from 16 A to 160 A, available in boxes both in insulating material and metal, in control or emergency versions, compatible with the main applications for residential, tertiary and industrial contexts.

DC versions for photovoltaic applications are also available from 16 A to 40 A in insulating box.

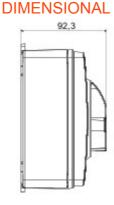
The series is completed with versions for board from 16 A to 800 A and for DIN rail fixing from 16 A to 63 A, which can be equipped with auxiliary contacts.

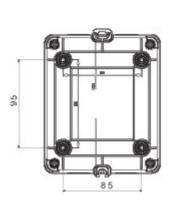
The devices have been designed to reduce wiring time, facilitate installation and guarantee the maximum safety and robustness even in the most demanding conditions.

| Stroomonderbreker       | Rotary isolator | Uitvoering                       | Doos                                   |
|-------------------------|-----------------|----------------------------------|----------------------------------------|
| Materiaal               | Isolatie-       | Туре                             | For emergency                          |
| Nominale                | 40              | Aantal polen                     | 3P                                     |
| stroom (A)              |                 |                                  |                                        |
| Kleur knop              | Rood            | Vergrendelbaar                   | YES (max. 3 locks in OFF)              |
| IP-                     | IP66/IP67/IP69  | Stoot-                           | IK08                                   |
| graad                   |                 | bestendigheid                    |                                        |
| Omgevingstemperatuur    | -25 +60 °C      | Dekselschroeven (aantal en type) | 4 isol. kwartslag                      |
| Current in AC21A (415V) | 40              | Gaten - ingang                   | 2 x M20/25 + 2 x M20/25                |
| Current in AC22A (415V) | 40              | Туре                             | Max. 2 auxiliary contacts (1 per side) |
|                         |                 | accessoire                       |                                        |
| Current in AC23A (415V) | 40              | Kabel-                           | 1-10 mm²                               |
|                         |                 | doorsnede                        |                                        |









## **TECHNICAL SYMBOLOGY**

IP IK

IP66/IP67/IP69 I

STANDARDS/APPROVALS

CA (E

GEWISS S.p.A. Via A. Volta, 1 24069 Cenate Sotto - Bergamo - Italy tel. +39 035 94 61 11 fax +39 035 94 69 09 www.gewiss.com sat@gewiss.com Last update 17/07/2024 Data, measures, designs and pictures are shown only as informative purposes, and could be changed without previous notice